
### **FINAL PLAN SET LPC JUNE 21, 2024**

### FERGUSON & SHAMAMIAN ARCHITECTS



#### SHEET INDEX - PART 9 OF 10 WINDOW DETAILS & SCHEDULES

Wood Window Types Wood Window & Door Types Wood Window Details

Window W-32 Existing Photos & Proposed Details Bronze & Black Painted Metal Window & Door Precedents

Bronze & Black Painted Metal Window & Door Historic Photographs Bronze Door Types

Black Painted Metal Door Types & Details

Bronze Door Details Wood, Bronze & Painted Black Metal Unit Schedules

New Fenestrations at Proposed Addition

#### SCOPE OF WORK

- Minor 510 square foot second story addition
- In-kindwood window and door replacements
- Bronze door replacements
- Reopen original fenestration at East facade Install additional historic replica reja at East facade
- New pedestrian entrance and gate along Via la Selva
- Repair and replacement of existing courtyard paving
- Revise pathways throughout property Repave driveway aprons and service parking court
- Install new spa / jacuzzi
- Relocate existing HVAC equipment
- Existing site drainage and storm water management to be upgraded

### LANDMARKS FINAL SUBMITTAL 195 Via del Mar, Palm Beach, Florida

PROJECT NUMBER: COA-24-0002 (ZON-24-0009)

PROJECTED HEARING DATE: JUNE 21st, 2024 MAY 10th, 2024

ISSUED FOR LPC FINAL SUBMITTAL



#### ARCHITECT:

Ferguson & Shamamian Architects, LLP 270 Lafayette Street Suite 300 New York, NY 10012 (212) 941 8088 fergusonshamamian.com

#### INTERIOR DESIGNER

Studio Sofield Inc. 65 Bleeker St, PH New York, NY 10012 (212) 473 1300 studiosofield.com

#### GENERAL CONTRACTOR

Shapiro Pertnoy Construction Group 3222 Commerce Place, Suite C West Palm Beach, FL, 33407 (561) 793 5852

#### STRUCTURAL ENGINEER

Pruitt Design Group 215 S. Olive Avenue, Suite 200, West Palm Beach, FL 33401 (561) 236 3816

#### MECHANICAL ENGINEER

FAE Consulting 300 Loc Road, Suite 302 Deerfield Beach, FL 33442 (561) 391 9292

#### **SURVEYOR**

Wallace Surveying 5553 Village Blvd, West Palm Beach, FL, 33407 (561) 640 4551

#### **CIVIL ENGINEER**

Gruber Consulting Engineers 2475 Mercer Avenue, Suite 305 West Palm Beach, FL 33401 (516) 312 2041

#### LIGHTING CONSULTANT


Focus Lighting 2221 W. 116th Street New York, NY 10026 (212) 865 1565

#### LANDSCAPE ARCHITECT

Vertesch Landscape Architecture 6430 Robinson Street, Jupiter, Florida 33458 (561) 889 8977

#### LANDSCAPE CONSTRACTOR

Botanica Landscaping, LLC 12705 25th St. N Loxahatchee, FL 33470 (561) 422 9006



MATCH EXISTING IN KIND

Issued For Final Submittal May 10th, 2024

Issued For Second Submittal April 29th, 2024 Issued For First Submittal

April 11th, 2024 Issued For Pre-Application Review April 1st, 2024



#### FERGUSON & SHAMAMIAN ARCHITECTS

270 Lafayette Street, Suite 300 New York, NY 10012 T 212 941 8088 fergusonshamamian.com

PROJECT TITLE 195 Via del Mar, Palm Beach, FL

COA-24-0002

Wood Window Types

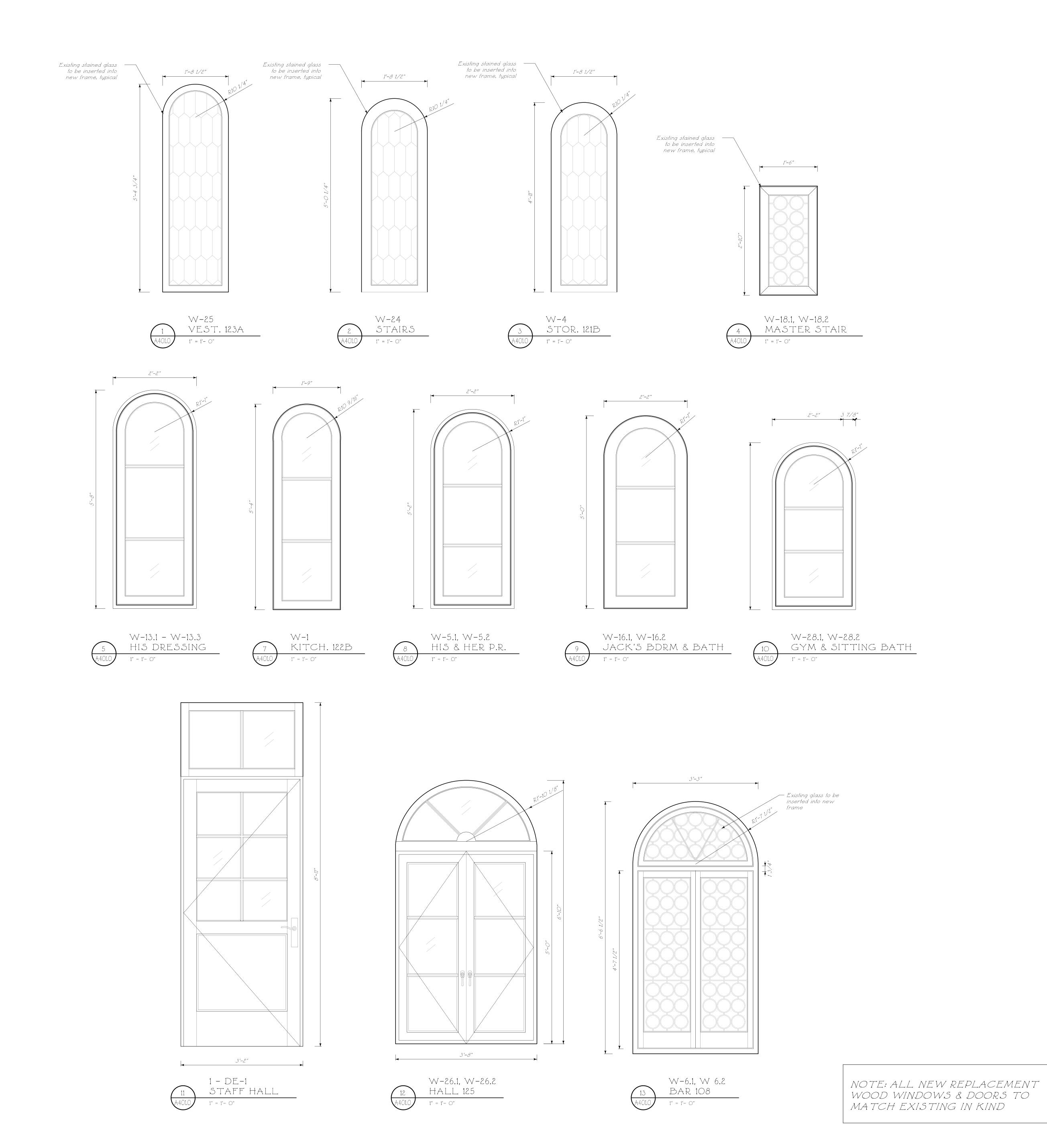
SCALE		
1"=1'O"		
DATE		

03/19/2024 AUTHOR

NZ

SHEET NUMBER A400.0

© COPYRIGHT 2024 FERGUSON & SHAMAMIAN ARCHITECTS, LLP PROJECT 2322



Issued For Second Submittal April 29th, 2024 Issued For First Submittal

April 11th, 2024

Issued For Pre-Application Review
April 1st, 2024



## FERGUSON & SHAMAMIAN ARCHITECTS

270 Lafayette Street, Suite 300 New York, NY 10012 T 212 941 8088 fergusonshamamian.com

PROJECT TITLE

195 Via del Mar,
Palm Beach, FL
COA-24-0002

Wood Window & Door
Types

SCALE
1"=1'O"

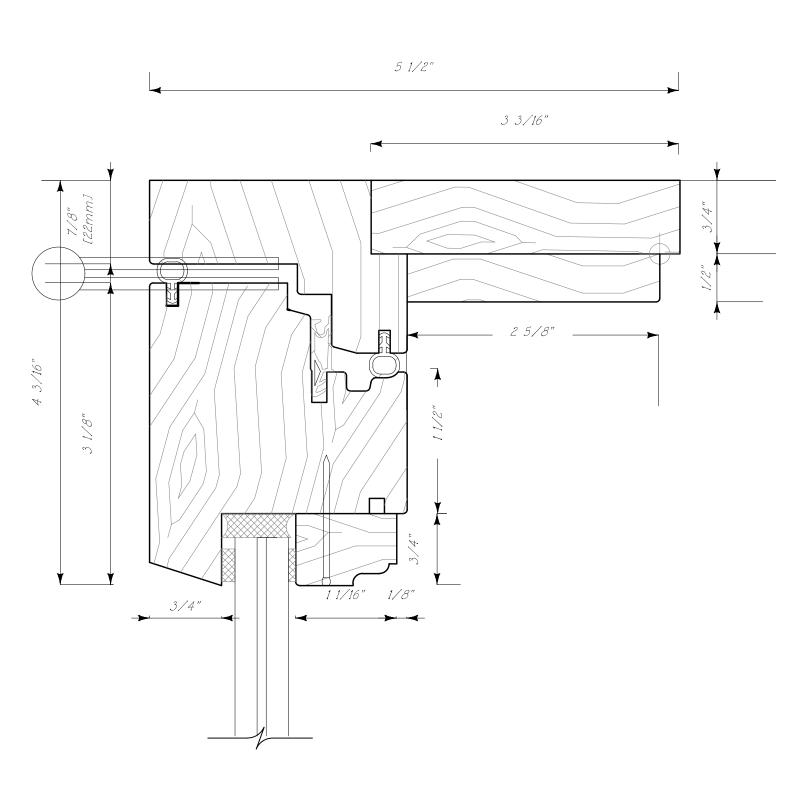
DATE

03/19/2024 AUTHOR NZ

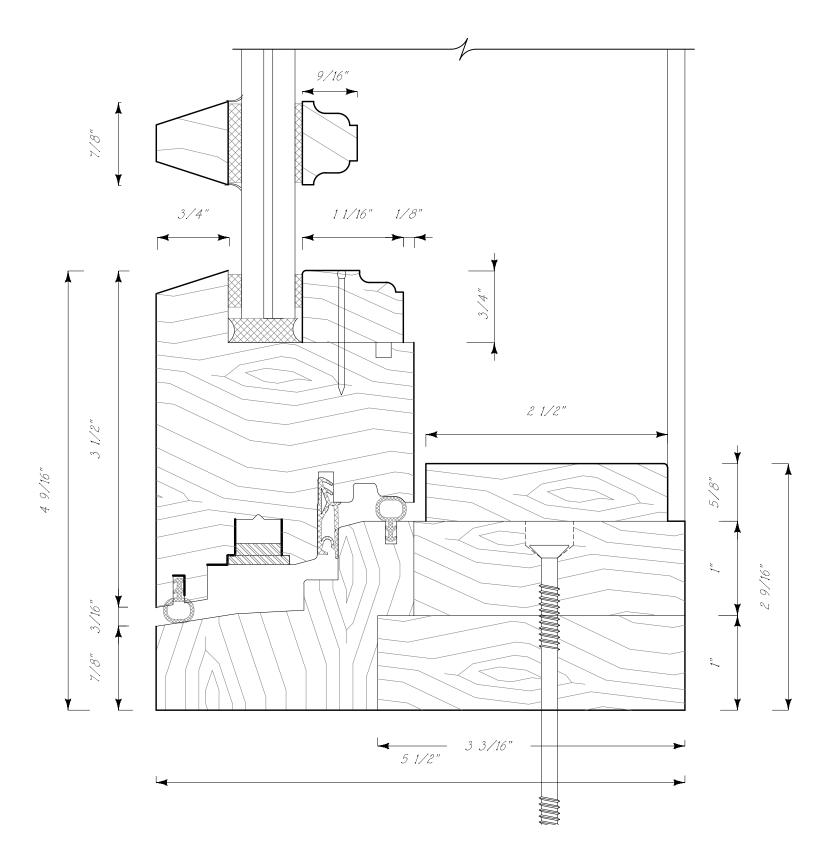
SHEET NUMBER

A401.0

© COPYRIGHT 2024 FERGUSON & SHAMAMIAN ARCHITECTS, LLP PROJECT 2322



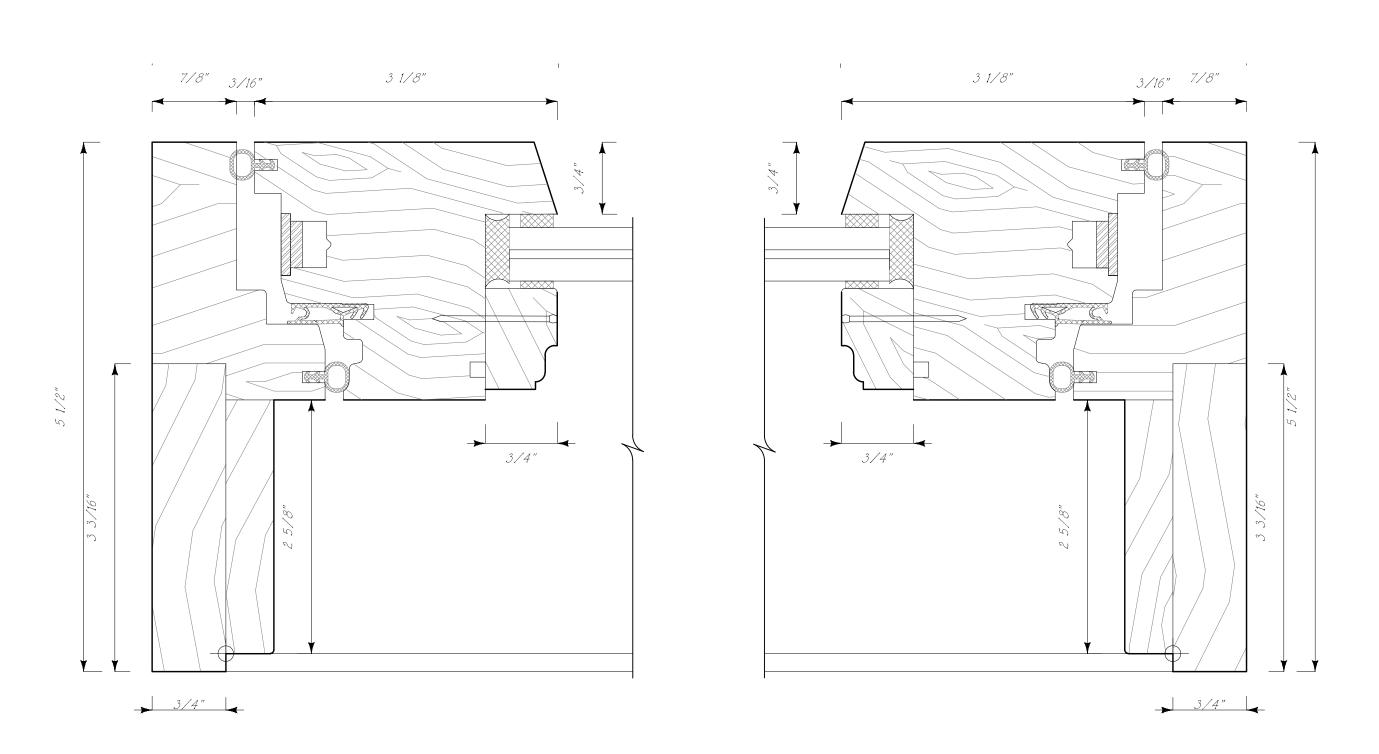
### SECTION AT HEAD TYP. WOOD REPLACEMENT DETAIL FULL SCALE



SECTION AT SILL

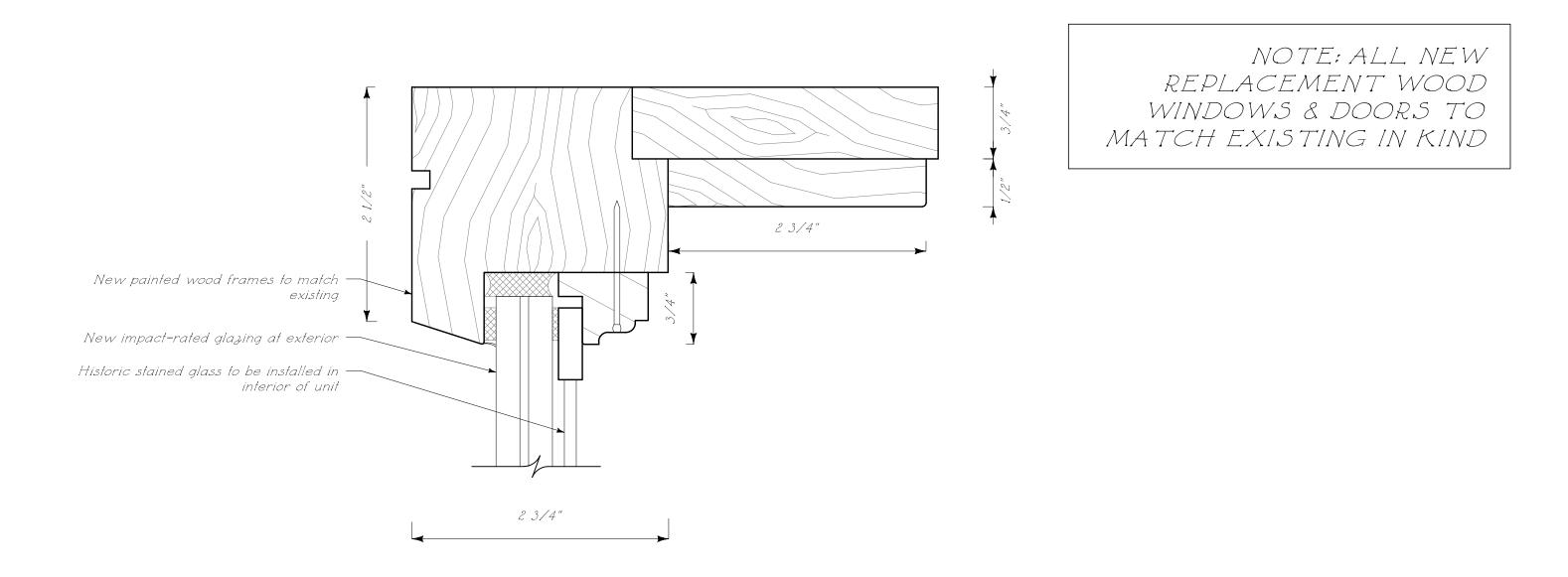
TYP. WOOD REPLACEMENT DETAIL

FULL SCALE



SECTION AT JAMB
TYP. WOOD REPLACEMENT DETAIL

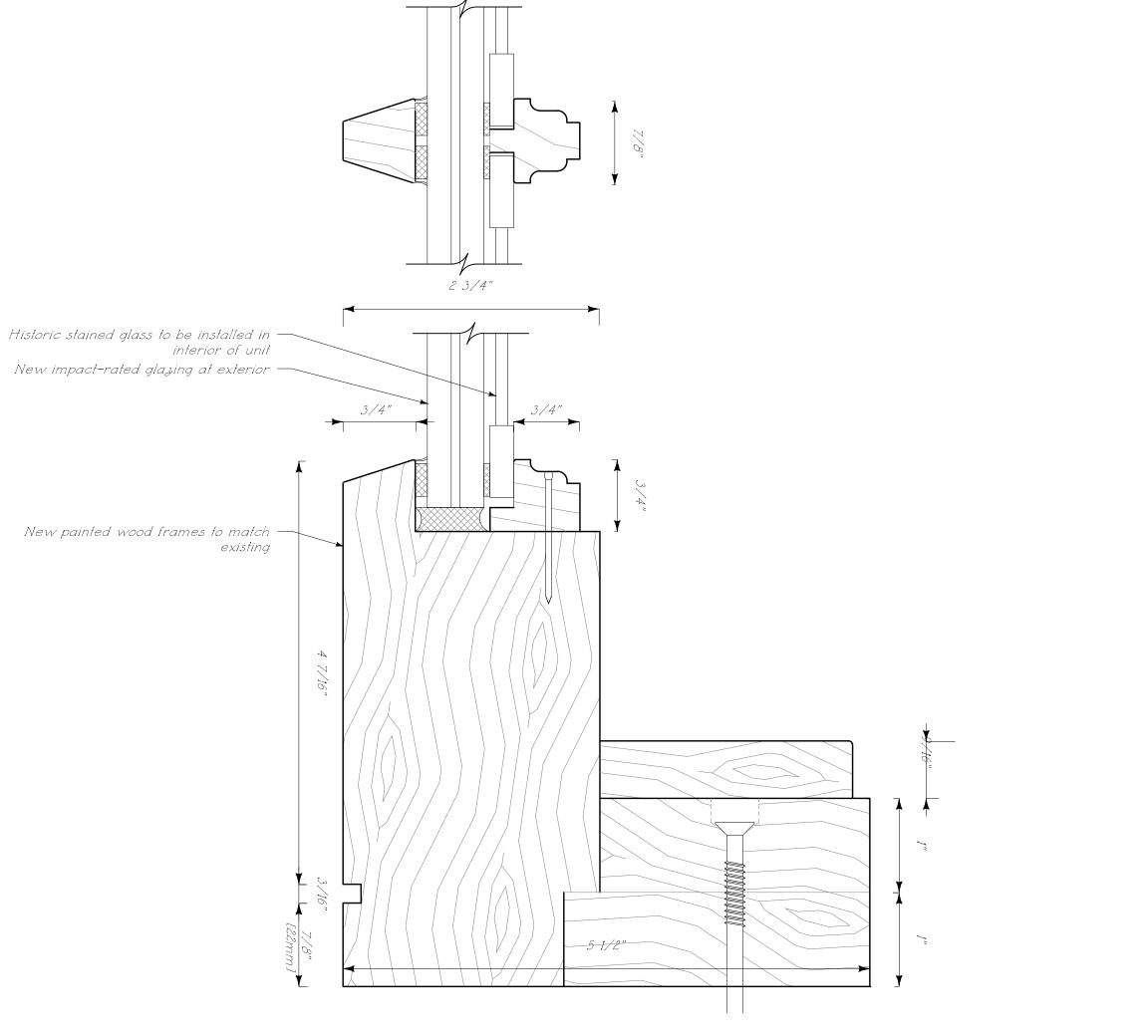
FULL SCALE



SECTION AT HEAD

TYP. WOOD REPLACEMENT DETAIL - FOR STAINED GLASS UNITS

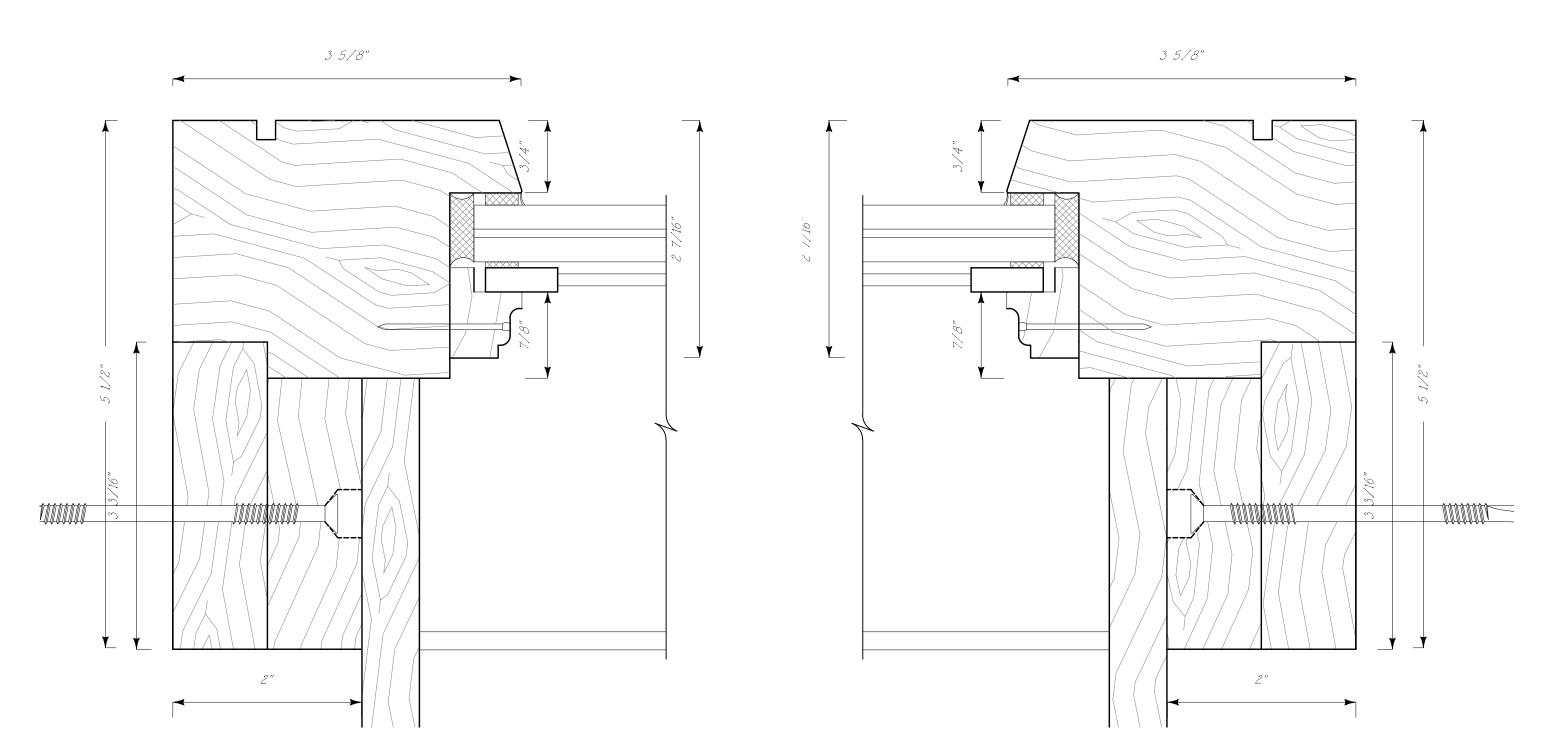
FULL SCALE



SECTION AT SILL

TYP. WOOD REPLACEMENT DETAIL FOR STAINED GLASS UNITS

FULL SCALE



SECTION AT JAMB

TYP. WOOD REPLACEMENT DETAIL FOR STAINED GLASS UNITS

FULL SCALE

Issued For Final Submittal
May 10th, 2024
Issued For Second Submittal
April 29th, 2024



# FERGUSON & SHAMAMIAN ARCHITECTS

270 Lafayette Street, Suite 300 New York, NY 10012 T 212 941 8088 fergusonshamamian.com

195 Via del Mar, Palm Beach, FL COA-24-0002

Wood Window & Door Details

SCALE FULL SCALE


O3/19/2O24

AUTHOR


NZ SHEET NUMBER

A401.1

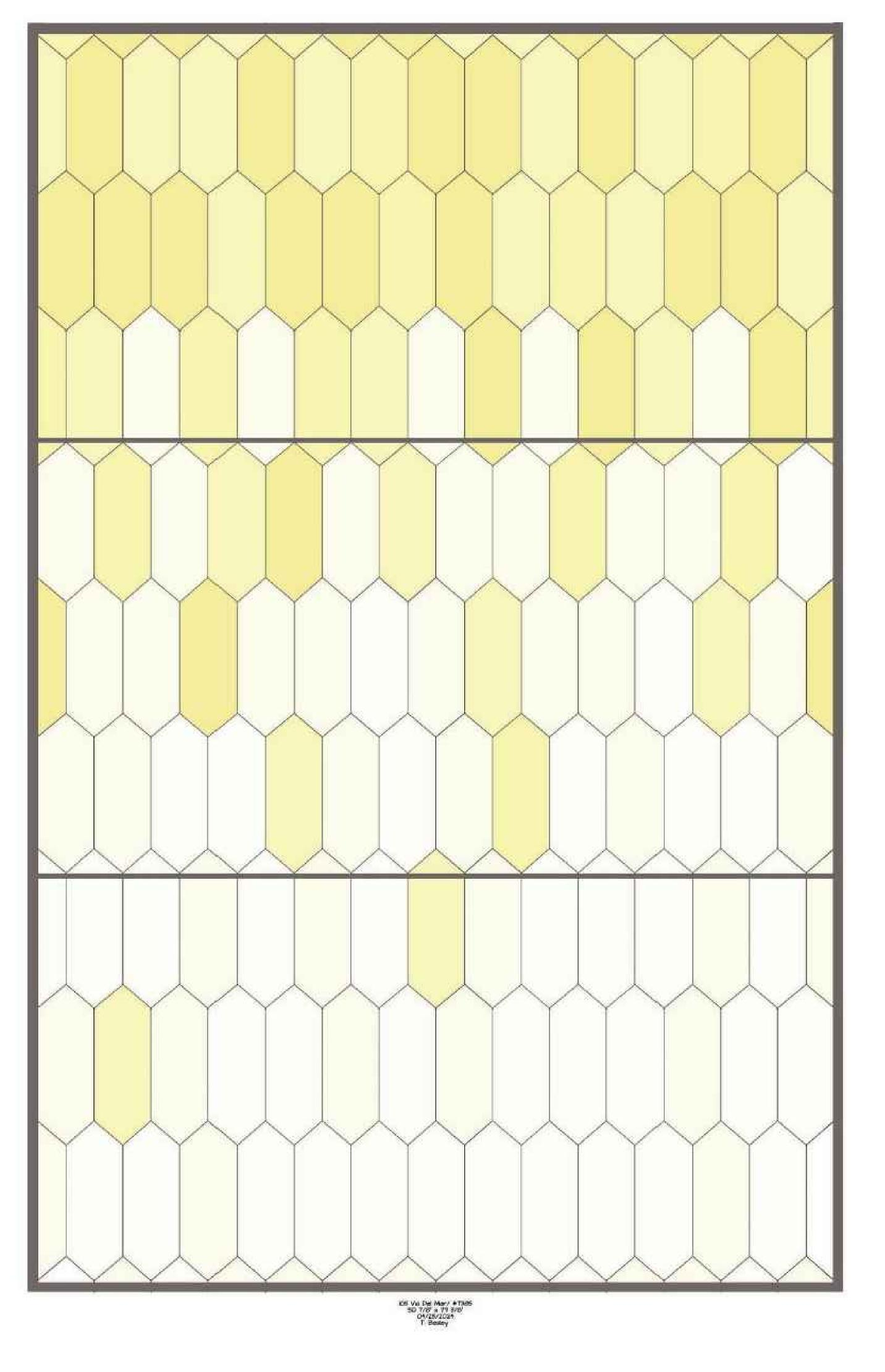
© COPYRIGHT 2024 FERGUSON & SHAMAMIAN ARCHITECTS, LLP PROJECT 2322

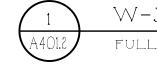


EXISTING ORIGINAL STAINED GLASS
WINDOW AT STAIR HALL



EXISTING NON-ORIGINAL STAINED GLASS WINDOW AT LOWER LEVEL SCREENING ROOM





W-32 PROPOSED STAINED GLASS WINDOW DETAIL FULL SCALE

Issued For Final Submittal May 10th, 2024



# FERGUSON & SHAMAMIAN ARCHITECTS

270 Lafayette Street, Suite 300 New York, NY 10012 T 212 941 8088 fergusonshamamian.com

PROJECT TITLE

195 Via del Mar,
Palm Beach, FL
COA-24-0002

Window W-32 Existing Photos & Proposed Details

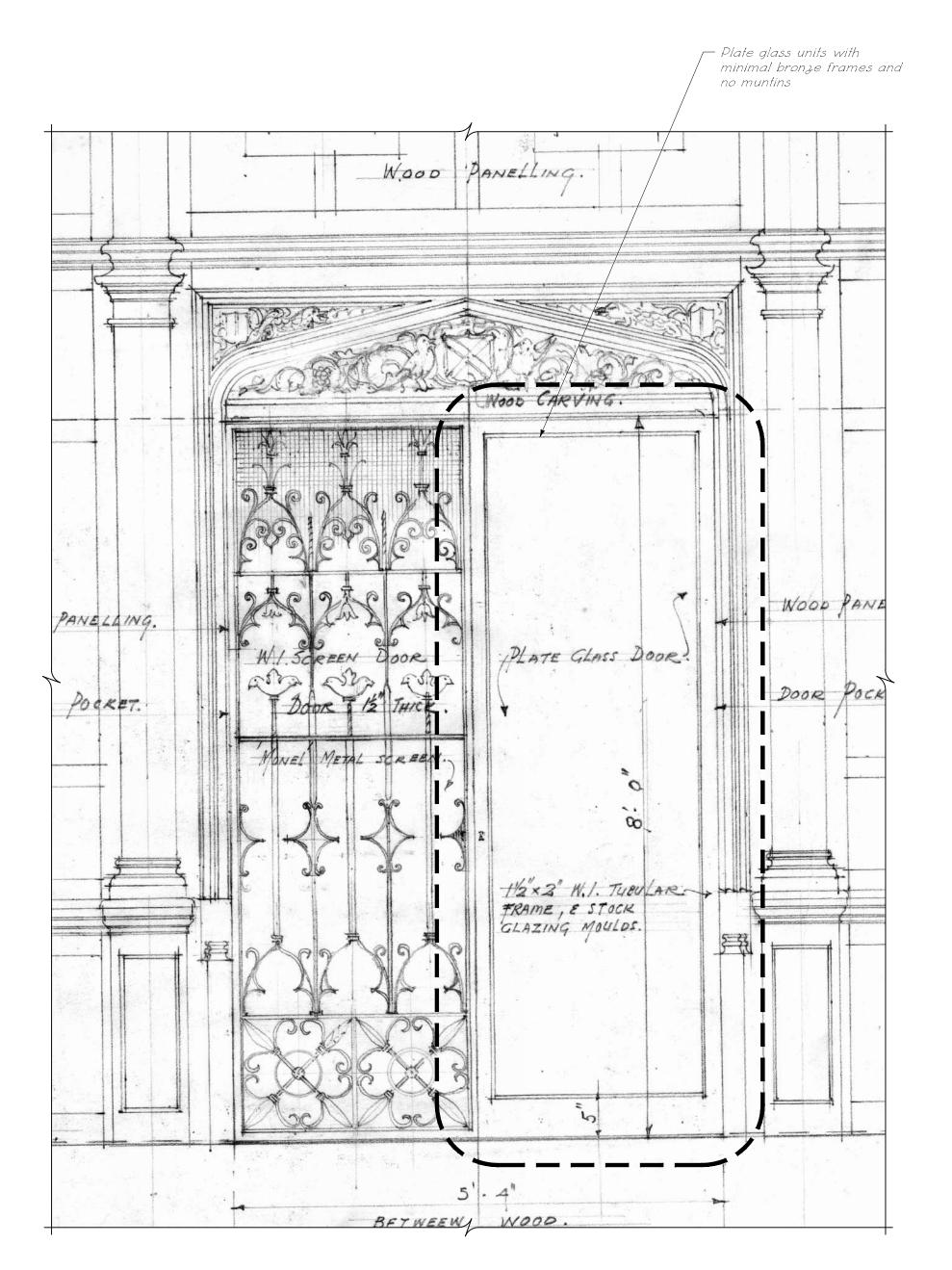
DATE

DATE
03/19/2024


AUTHOR

EET NUMBER

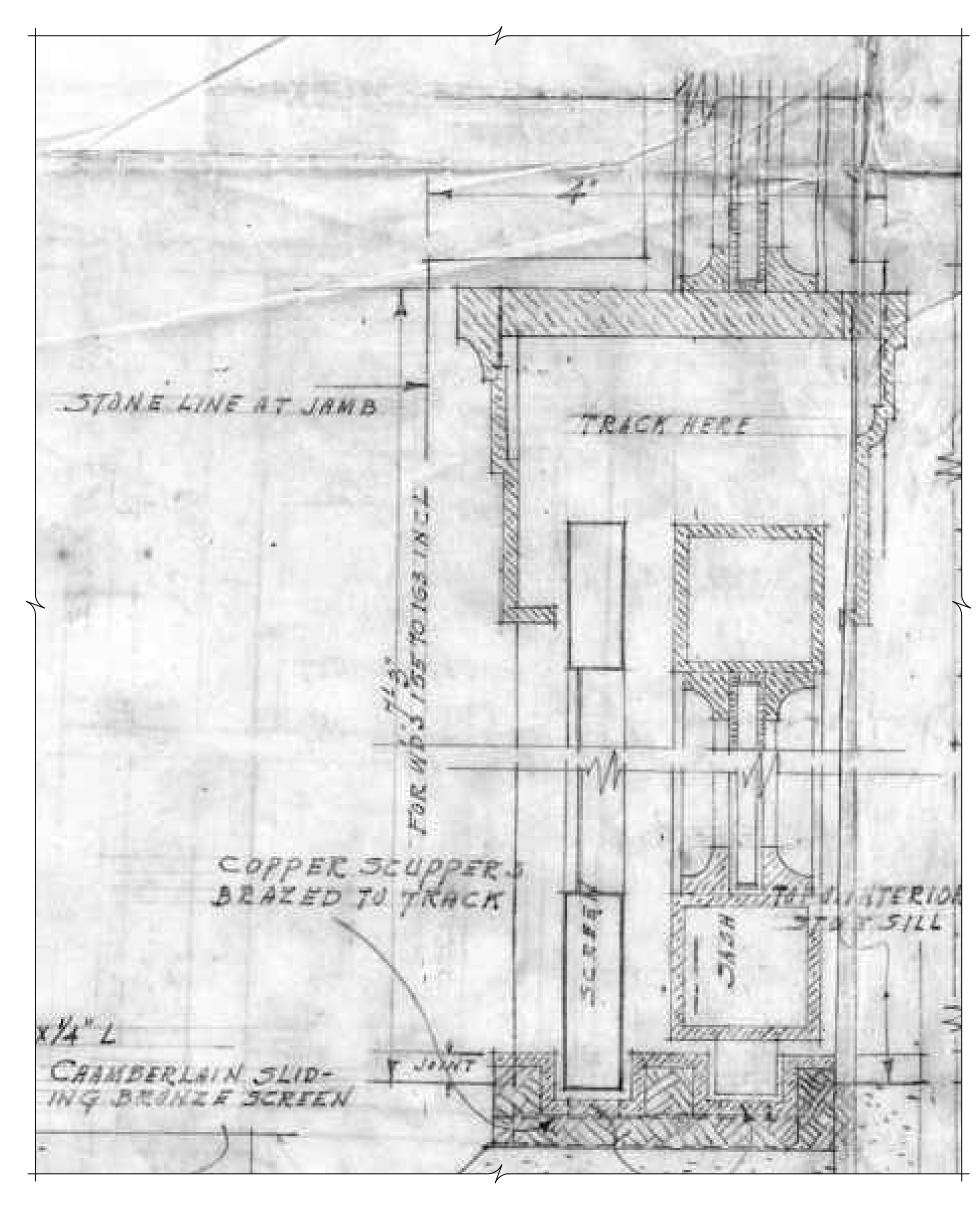
A401.2



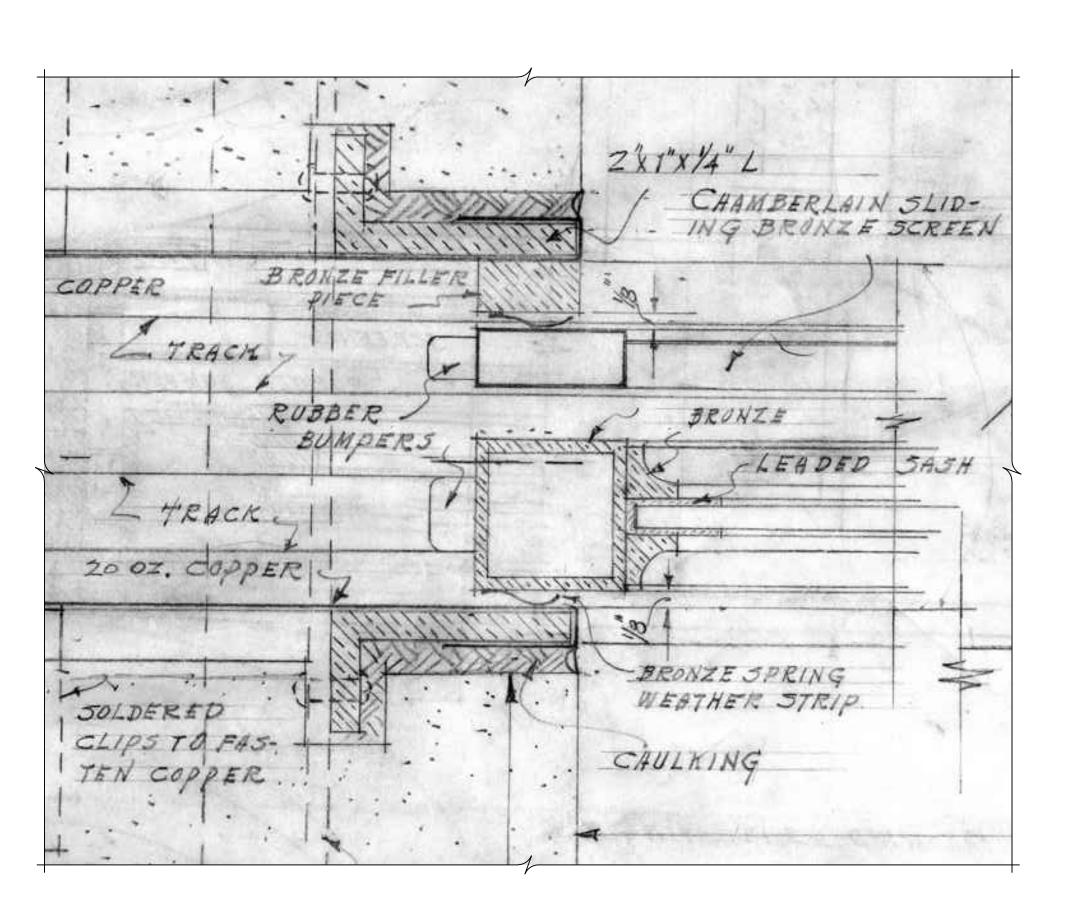
HISTORIC PRECEDENT FOR FULL VIEW GLAZED OPENINGS



HISTORIC PRECEDENT PHOTO FOR FULL VIEW GLAZED OPENINGS



ORIGINAL FATIO BRONZE WINDOW JAMB & FRAME DETAIL



ORIGINAL FATIO BRONZE WINDOW JAMB & FRAME DETAIL


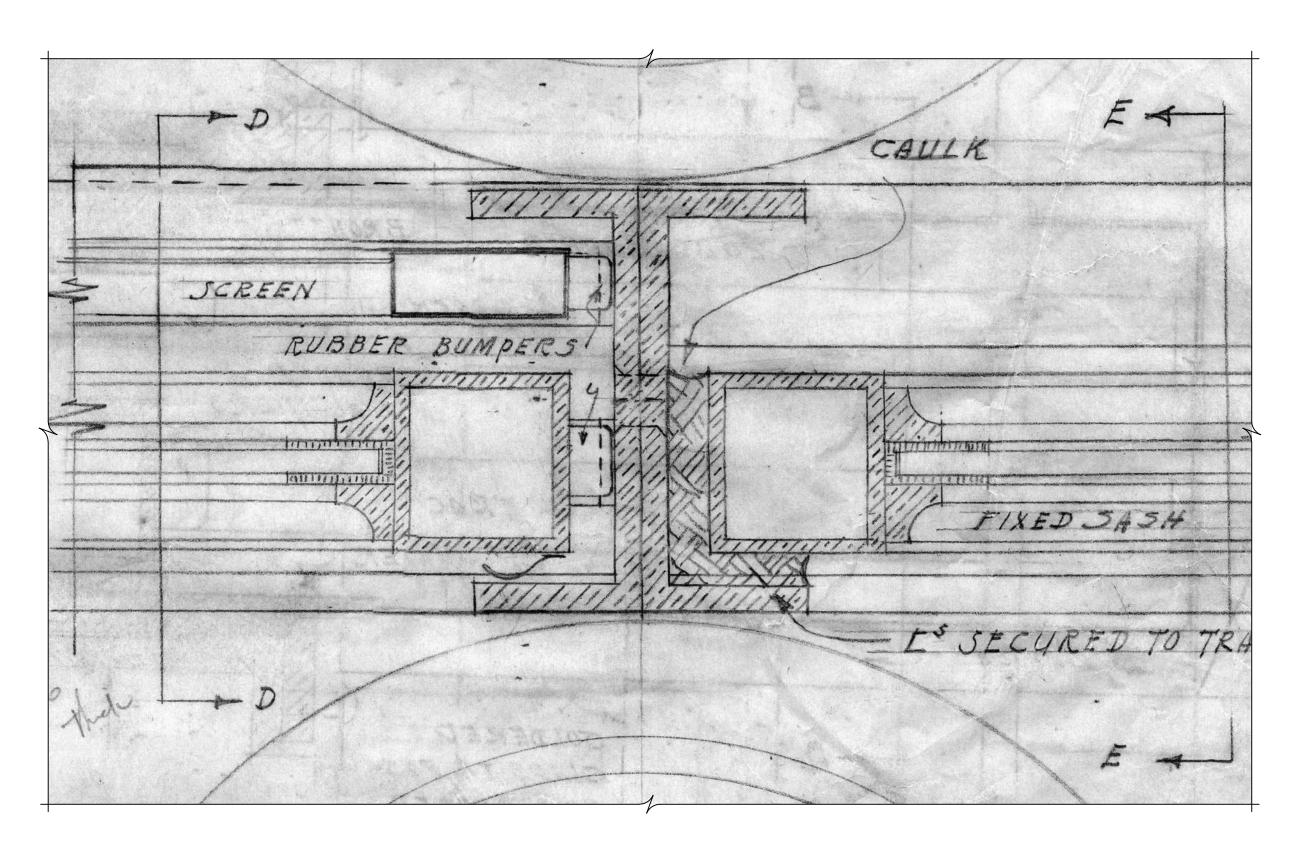


Plate glass units with minimal bronze frames and

no muntins

EXISTING ENTRY HALL BRONZE WINDOW UNITS



ORIGINAL FATIO BRONZE WINDOW JAMB & FRAME DETAIL

Issued For Final Submittal

May 10th, 2024

Issued For Second Submittal April 29th, 2024 Issued For First Submittal

April 11th, 2024

Issued For Pre-Application Review
April 1st, 2024

TE OF FLOR

# FERGUSON & SHAMAMIAN ARCHITECTS

270 Lafayette Street, Suite 300 New York, NY 10012 T 212 941 8088 fergusonshamamian.com

PROJECT TITLE

195 Via del Mar,
Palm Beach, FL
COA-24-0002

Bronze & Black
Painted Metal Window
& Door Precedents

SCALE


NOT TO SCALE

03/19/2024


AUTHOR NZ

HEET NUMBER

© COPVEIGHT 2024 FERGUSON& SHAMAMIAN ARCHITECTS LLP



HISTORIC PLATE GLASS DOOR FROM LOGGIA TO POOL ROOM



HISTORIC PHOTO FROM LOGGIA LOOKING NORTH




HISTORIC PHOTO OF LOGGIA FROM COURTYARD



HISTORIC PHOTO FROM LOGGIA LOOKING SOUTH



HISTORIC PHOTO OF LOGGIA FROM COURTYARD



# FERGUSON & SHAMAMIAN ARCHITECTS

270 Lafayette Street, Suite 300 New York, NY 10012 T 212 941 8088 fergusonshamamian.com

195 Via del Mar, Palm Beach, FL

COA-24-0002

SHEET TITLE

Bronze & Black Painted Metal Window & Door Historic Photographs

SCALE


NOT TO SCALE

03/19/2024

AUTHOR

SHEET NUMBER

© COPYRIGHT 2024 FERGUSON & SHAMAMIAN ARCHITECTS, LLP




Issued For Final Submittal

May 10th, 2024

Issued For Second Submittal
April 29th, 2024

Issued For First Submittal
April 11th, 2024

Issued For Pre-Application Review
April 1st, 2024



### FERGUSON & SHAMAMIAN

ARCHITECTS

270 Lafayette Street, Suite 300
New York, NY 10012
T 212 941 8088
fergusonshamamian.com

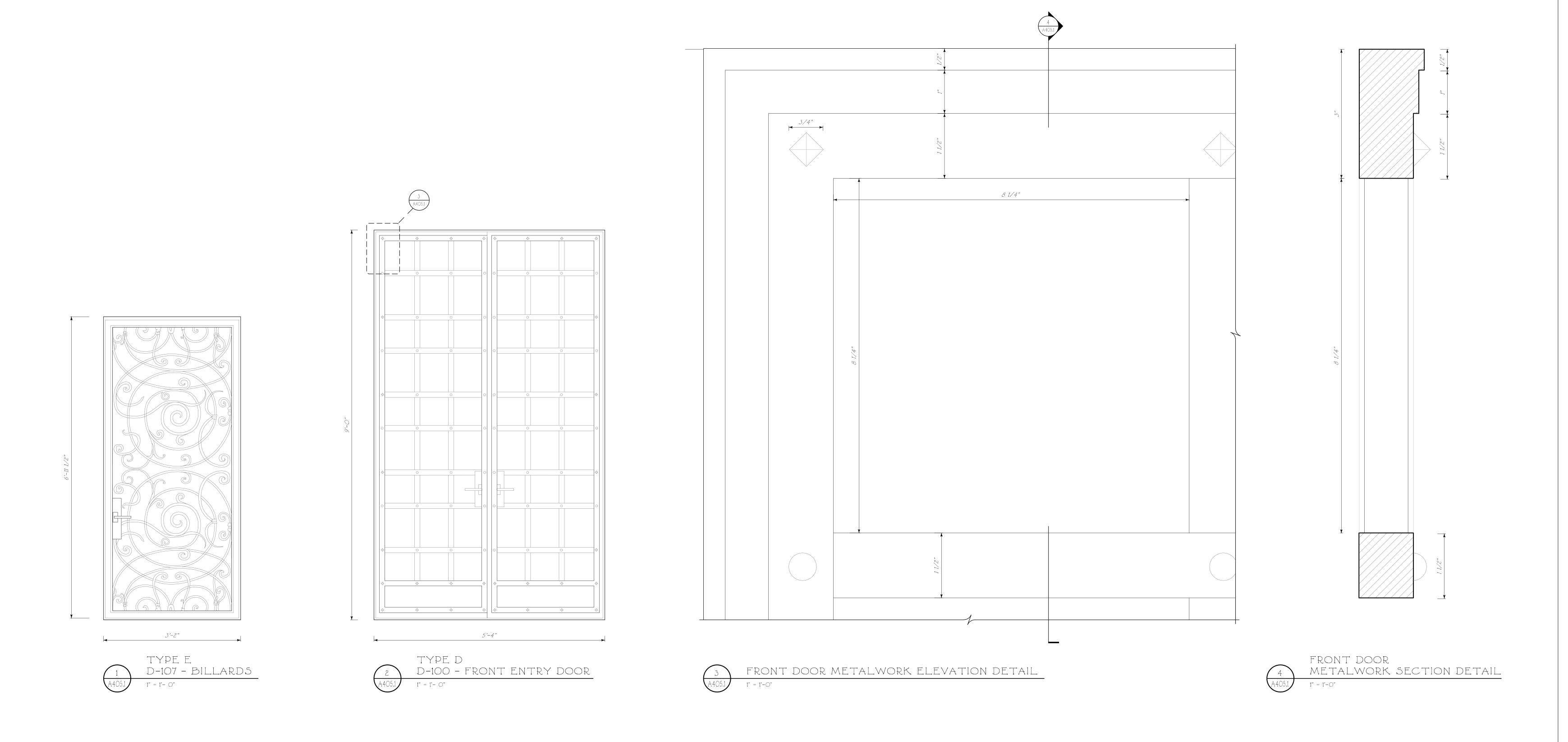
PROJECT TITLE

SHEET TITLE

195 Via del Mar, Palm Beach, FL COA-24-0002

Bronze Door Types

03/19/2024





# FERGUSON & SHAMAMIAN ARCHITECTS

270 Lafayette Street, Suite 300 New York, NY 10012 T 212 941 8088 fergusonshamamian.com

PROJECT TITLE

195 Via del Mar, Palm Beach, FL COA-24-0002

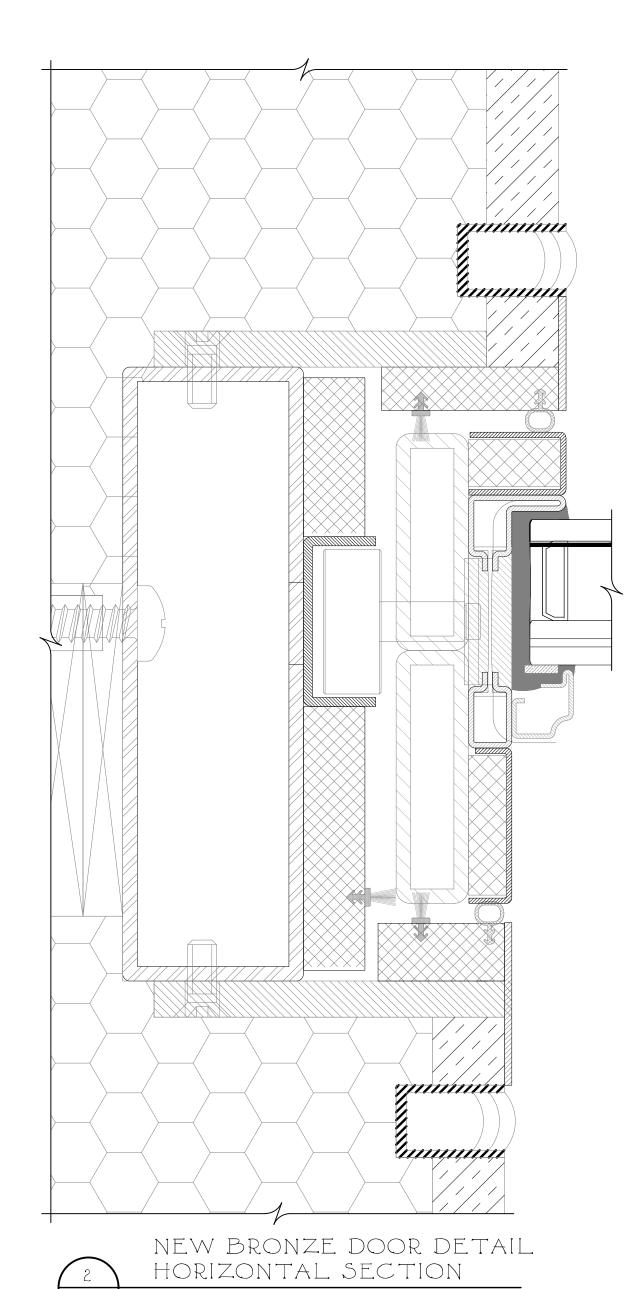
Black Painted Metal Door Types & Details

SCALE 1" = 1'O"

O3/19/2O24
AUTHOR

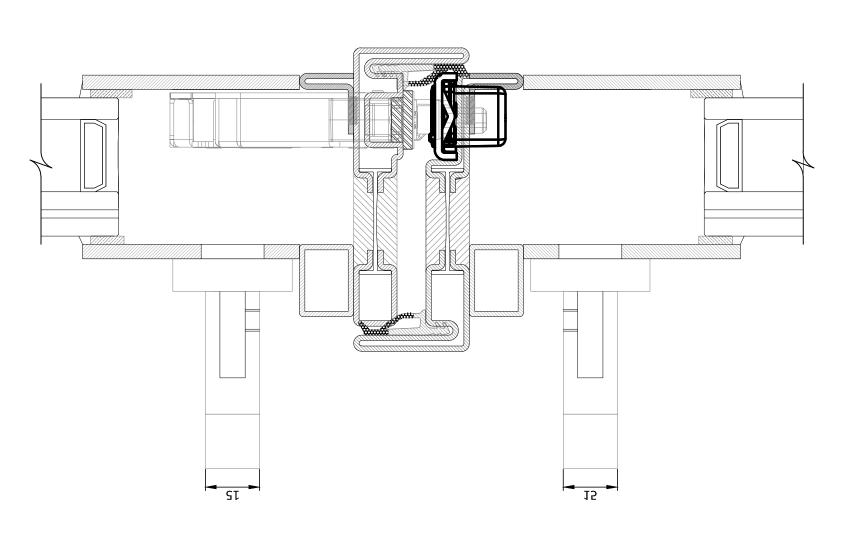
TEETALIMBED

© COPYRIGHT 2024 FERGUSON & SHAMAMIAN ARCHITECTS, LLP

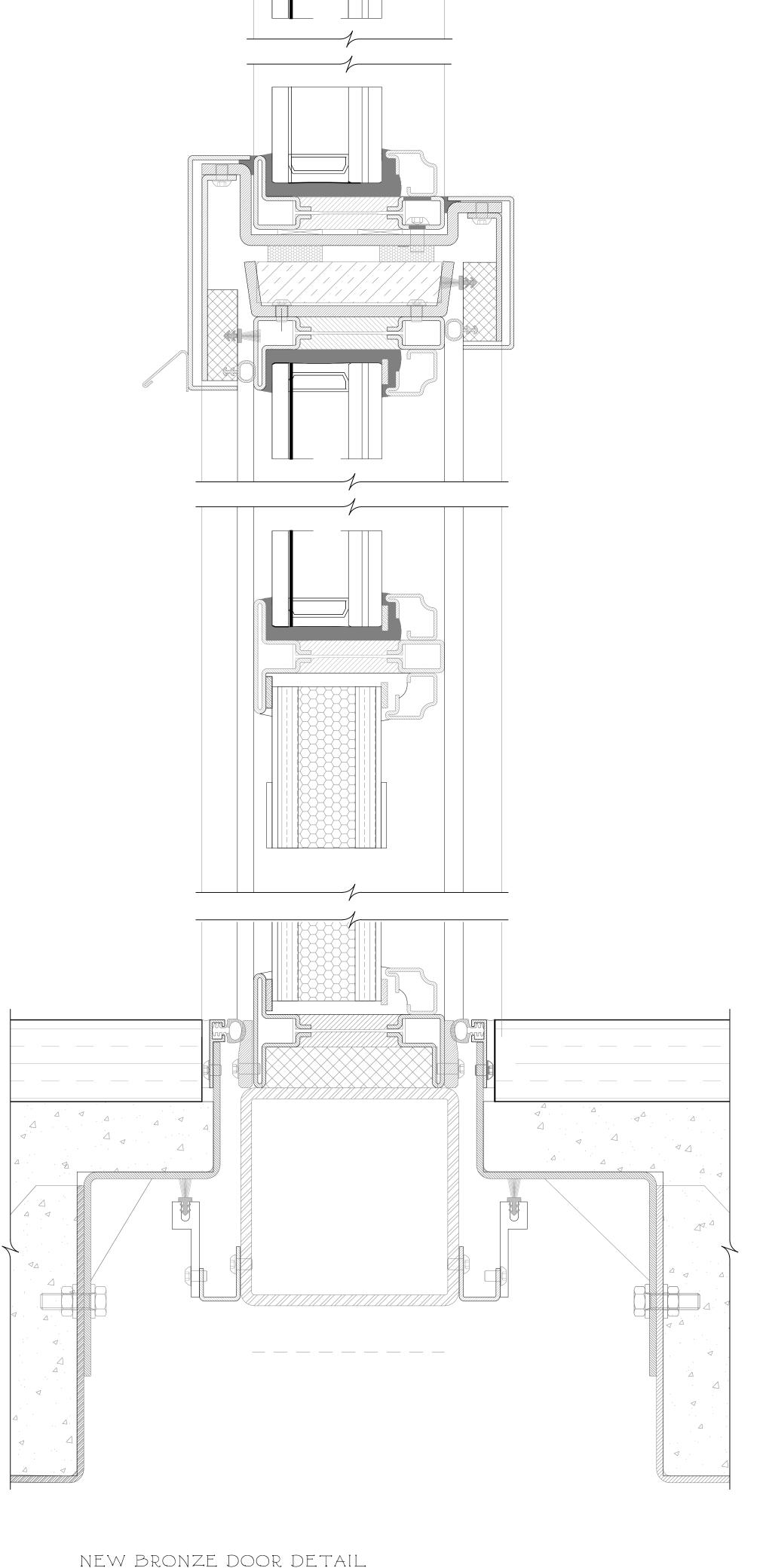


1' - \( \)" = 1'- \( \)"

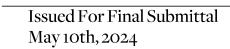









NEW BRONZE DOOR DETAIL VERTICAL SECTION



Issued For Second Submittal April 29th, 2024

Issued For First Submittal
April 11th, 2024
Issued For Pre-Application Review
April 1st, 2024



#### FERGUSON & SHAMAMIAN ARCHITECTS

270 Lafayette Street, Suite 300 New York, NY 10012 T 212 941 8088 fergusonshamamian.com

PROJECT TITLE

195 Via del Mar, Palm Beach, FL

SHEET TITLE

Bronze Door Details

03/19/2024


1	in the second	-	III, E	XTERIOR WOO		CHEDULE			i— T
nit No.	Façade Location	Room Name / No.	Unit Type	Dimer		Glazing	Divided Lite Muntin Profile	Species	Finish
	Document		1	w	Н		Transition Tollie		
W1	Perimeter East	Kitchen 122B	Window	1′9″	5'4"	clear laminated double pane glass	putty profile	Mahagony	Painted to match existing
W2.1	Perimeter East	Billards Room 121	Window	3'6"	4′0″	clear laminated double pane glass	putty profile	Mahagony	Painted to match existing
W3.1	Perimeter South	Billards Room 121	Window	3'6"	5'0"	clear laminated double pane glass	putty profile	Mahagony	Painted to match existing
W3.2	Perimeter South	Ladie's Vest. 103A	Window	3'6"	5'0"	clear laminated double pane glass	putty profile	Mahagony	Painted to match existing
W3.3	Perimeter South	Men's Vest. 104	Window	3'6"	5'0"	clear laminated double pane glass	putty profile	Mahagony	Painted to match existing
W4	Perimeter South	Stor. 121B	Window	1' 8-1/2"	4′11″	Stained Glass	N/A	Mahagony	Painted to match existing
W5.1	Perimeter South	Men's P.R. 104A	Window	2'2"	5'2"	clear laminated double pane glass	putty profile	Mahagony	Painted to match existing
W5.2	Perimeter South	Ladie's P.R. 103A	Window	2'2"	5'2"	clear laminated double pane glass	putty profile	Mahagony	Painted to match existing
W6.1	Courtyard East	Bar 108	Window	3′3″	6′ 6-1/2″	Stained Glass	N/A	Mahagony	Painted to match existing
W6.2	Courtyard East	Bar 108	Window	3'3"	6′ 6-1/2″	Stained Glass	N/A	Mahagony	Painted to match existing
W7.1	Courtyard East	Staff Hall 113	Window	2' 7-1/8"	4' 4-3/4"	clear laminated double pane glass	putty profile	Mahagony	Painted to match existing
W7.2	Courtyard East	Staff Living Room 118	Window	2' 7-1/8"	4' 4-3/4"	clear laminated double pane glass	putty profile	Mahagony	Painted to match existing
W8.1	Perimeter North	Staff Bath 119A	Window	2' 4-7/8"	3′ 5-7/8″	clear laminated double pane glass	putty profile	Mahagony	Painted to match existing
W8.2	Perimeter West	Staff Bath 117A	Window	2' 4-7/8"	3′ 5-7/8″	clear laminated double pane glass	putty profile	Mahagony	Painted to match existing
W9.1	Perimeter West	Staff Bath 117A	Window	3' 6-3/8"	4' 10-3/4"	clear laminated double pane glass	putty profile	Mahagony	Painted to match existing
W9.2	Perimeter West	Staff Bedroom 117	Window	3′ 6-3/8″	4' 10-3/4"	clear laminated double pane glass	putty profile	Mahagony	Painted to match existing
W9.3	Perimeter West	Staff Bedroom 117	Window	3' 6-3/8"	4' 10-3/4"	clear laminated double pane glass	putty profile	Mahagony	Painted to match existing
W9.4	Perimeter West	Staff Bedroom 117	Window	3' 6-3/8"	4' 10-3/4"	clear laminated double pane glass	putty profile	Mahagony	Painted to match existing
W9.5	Perimeter West	Staff Living Room 118	Window	3' 6-3/8"	4′ 10-3/4″	clear laminated double pane glass	putty profile	Mahagony	Painted to match existing
W9.6	Perimeter West	Staff Living Room 118	Window	3′ 6-3/8″	4' 10-3/4"	clear laminated double pane glass	putty profile	Mahagony	Painted to match existing
W9.7	Perimeter West	Staff Living Room 118	Window	3' 6-3/8"	4' 10-3/4"	clear laminated double pane glass	putty profile	Mahagony	Painted to match existing
W9.8	Perimeter West	Staff Living Room 118	Window	3′ 6-3/8″	4' 10-3/4"	clear laminated double pane glass	putty profile	Mahagony	Painted to match existing
W9.9	Perimeter West	Staff Bedroom 119	Window	3' 6-3/8"	4' 10-3/4"	clear laminated double pane glass	putty profile	Mahagony	Painted to match existing
W9.10	Perimeter West	Staff Bedroom 119	Window	3' 6-3/8"	4' 10-3/4"	clear laminated double pane glass	putty profile	Mahagony	Painted to match existing
W9.11	Perimeter West	Staff Bedroom 119	Window	3′ 6-3/8″	4' 10-3/4"	clear laminated double pane glass	putty profile	Mahagony	Painted to match existing
W9.12	Perimeter West	Staff Bedroom 119	Window	3′ 6-3/8″	4' 10-3/4"	clear laminated double pane glass	putty profile	Mahagony	Painted to match existing
W9.13	Perimeter North	Staff Bedroom 119	Window	3' 6-3/8"	4' 10-3/4"	clear laminated double pane glass	putty profile	Mahagony	Painted to match existing
W10.1	Perimeter South	Laundry Room 003	Window	3'4"	4'9"	clear laminated double pane glass	putty profile	Mahagony	Painted to match existing
W10.2	Perimeter South	Laundry Room 003	Window	3'4"	4'9"	clear laminated double pane glass	putty profile	Mahagony	Painted to match existing
W10.3	Perimeter South	Laundry Room 003	Window	3'4"	4'9"	clear laminated double pane glass	putty profile	Mahagony	Painted to match existing

Ī	West 2000 From 17		Ī	Dimen	reione	Ī	<b>6</b> 1 1 1 1 1 1 1 1 1 1 1 1 1 1 1 1 1 1 1		Ī
Unit No.	Façade Location	Room Name / No.	Unit Type	W	H	Glazing	Divided Lite Muntin Profile	Species	Finish
W10.4	Perimeter West	Laundry Room 003	Window	3'4"	4′9″	clear laminated double	putty profile	Mahagony	Painted to match existing
W10.5	Perimeter West	Kitchen 002	Window	3'4"	4'9"	clear laminated double	putty profile	Mahagony	Painted to match existing
W10.6	Perimeter West	Kitchen 002	Window	3'4"	4'9"	clear laminated double pane glass	putty profile	Mahagony	Painted to match existing
W10.7	Perimeter West	Kitchen 002	Window	3'4"	4'9"	clear laminated double pane glass	putty profile	Mahagony	Painted to match existing
W10.8	Perimeter North	Kitchen 002	Window	3'4"	4'9"	clear laminated double pane glass	putty profile	Mahagony	Painted to match existing
W11	Perimeter West	Lower Level / Garage	Window	1' 10-7/8"	3′ 3-1/2″	clear laminated double pane glass	putty profile	Mahagony	Painted to match existing
W12	Courtyard West	Stair Hall 120	Window	3' 7-1/2"	4′ 5-1/2″	Stained Glass	N/A	Mahagony	Painted to match existing
W13.1	Courtyard West	His Dressing 203	Window	2'2"	5′8″	clear laminated double pane glass	putty profile	Mahagony	Painted to match existing
W13.2	Courtyard West	His Dressing 203	Window	2′2″	5′8″	clear laminated double pane glass	putty profile	Mahagony	Painted to match existing
W13.3	Courtyard West	His Dressing 203	Window	2'2"	5'8"	clear laminated double pane glass	putty profile	Mahagony	Painted to match existing
W14.1	Perimeter South	Primary Bedroom 202	Window	3'10"	6'1"	clear laminated double pane glass	putty profile	Mahagony	Painted to match existing
W14.2	Perimeter South	Primary Bedroom 202	Window	3'10"	6'1"	clear laminated double pane glass	putty profile	Mahagony	Painted to match existing
W14.3	Perimeter South	Primary Bedroom 202	Window	3'10"	6'1"	clear laminated double pane glass	putty profile	Mahagony	Painted to match existing
W14.4	Perimeter South	Primary Bedroom 202	Window	3'10"	6'1"	clear laminated double pane glass	putty profile	Mahagony	Painted to match existing
W14.5	Perimeter East	Primary Bedroom 202	Window	3'10"	6'1"	clear laminated double pane glass	putty profile	Mahagony	Painted to match existing
W14.6	Perimeter West	Primary Bedroom 202	Window	3′10″	6'1"	clear laminated double pane glass	putty profile	Mahagony	Painted to match existing
W14.7	Perimeter West	Primary Bedroom 202	Window	3′10″	6'1"	clear laminated double pane glass	putty profile	Mahagony	Painted to match existing
W15.1	Perimeter South	Jack's Bedroom 210	Window	3′10″	5'4"	clear laminated double pane glass	putty profile	Mahagony	Painted to match existing
W15.2	Perimeter South	Jack's Bedroom 210	Window	3'10"	5'4"	clear laminated double pane glass	putty profile	Mahagony	Painted to match existing
W15.3	Perimeter East	Jack's Bedroom 210	Window	3'10"	5'4"	clear laminated double pane glass	putty profile	Mahagony	Painted to match existing
W15.4	Perimeter East	Jack's Bedroom 210	Window	3′10″	5'4"	clear laminated double pane glass	putty profile	Mahagony	Painted to match existing
W15.5	Courtyard North	Hall 208	Window	3'10"	5′4″	clear laminated double pane glass	putty profile	Mahagony	Painted to match existing
W15.6	Courtyard North	Hall 208	Window	3′10″	5'4"	clear laminated double pane glass	putty profile	Mahagony	Painted to match existing
W16.1	Perimeter South	Jack's Bedroom 210	Window	2'2"	5'0"	clear laminated double pane glass	putty profile	Mahagony	Painted to match existing
W16.2	Perimeter South	Jack's Bath 210A	Window	2'2"	5'0"	clear laminated double pane glass	putty profile	Mahagony	Painted to match existing
W17.1	Perimeter East	Primary Bath 204	Window	3'8"	5'6"	clear laminated double pane glass	putty profile	Mahagony	Painted to match existing
W18.1	Courtyard West	Spiral Stair 206	Window	1'6"	2'10"	clear laminated double pane glass	putty profile	Mahagony	Painted to match existing
W18.2	Perimeter North	Spiral Stair 206	Window	1'6"	2'10"	clear laminated double pane glass	putty profile	Mahagony	Painted to match existing
W19.1	Perimeter East	Primary Bath 204	Window	5-5/8"	5'6"	clear laminated double pane glass	putty profile	Mahagony	Painted to match existing
W19.2	Perimeter East	Primary Bath 204	Window	5-5/8"	5'6"	clear laminated double pane glass	putty profile	Mahagony	Painted to match existing
W20	Perimeter North	His Dressing 203	Window	5-5/8"	5'6"	clear laminated double pane glass	putty profile	Mahagony	Painted to match existing

Unit No.	Façade	Room Name / No.	Unit Type	Dimen	nsions	Glazing	Divided Lite	Species	Finish
	Location	*		w	Н		Muntin Profile		
W21.1	Perimeter South	S. Guest Bedroom 212	Window	3'8"	5'2"	clear laminated double pane glass	putty profile	Mahagony	Painted to mate existing
W21.2	Perimeter South	S. Guest Bedroom 212	Window	3'8"	5'2"	clear laminated double	putty profile	Mahagony	Painted to mate existing
W21.3	Perimeter West	S. Guest Bedroom 212	Window	3′8″	5'2"	clear laminated double pane glass	putty profile	Mahagony	Painted to mate existing
W21.4	Perimeter West	N. Guest Bedroom 213	Window	3'8"	5'2"	clear laminated double pane glass	putty profile	Mahagony	Painted to mate existing
W21.5	Courtyard North	N. Guest Bedroom 213	Window	3′8″	5'2"	clear laminated double pane glass	putty profile	Mahagony	Painted to mate existing
W21.6	Courtyard North	N. Guest Bedroom 213	Window	3'8"	5'2"	clear laminated double pane glass	putty profile	Mahagony	Painted to mate existing
W22.1	Perimeter South	Guest Bath 212A	Window	2′4″	5'6"	clear laminated double pane glass	putty profile	Mahagony	Painted to mate existing
W22.2	Courtyard North	Guest Bath 213A	Window	2'4"	5'6"	clear laminated double pane glass	putty profile	Mahagony	Painted to mate existing
W23.1	Perimeter West	Office Bath 303A	Window	1′8″	2′8″	clear laminated double pane glass	putty profile	Mahagony	Painted to mate existing
W23.2	Perimeter West	Office Bath 303A	Window	1'8"	2′8″	clear laminated double pane glass	putty profile	Mahagony	Painted to mate
W24	Courtyard West	Vest. 123A	Window	1' 8-1/2"	5′ 1/4″	clear laminated double pane glass	putty profile	Mahagony	Painted to mate existing
W25	Courtyard West	Loggia Vest. 123A	Window	1' 8-1/2"	5' 4-3/4"	clear laminated double pane glass	putty profile	Mahagony	Painted to mate
W26.1	Courtyard South	Hall 125	Window	3′8″	6′10″	clear laminated double pane glass	putty profile	Mahagony	Painted to mate
W26.2	Courtyard South	Hall 125	Window	3′8″	6'10"	clear laminated double pane glass	putty profile	Mahagony	Painted to mat existing
W27.1	Courtyard West	Gym 127	Window	3′6″	5'8"	clear laminated double pane glass	putty profile	Mahagony	Painted to mat existing
W27.2	Perimeter West	Gym 127	Window	3′6″	5'8"	clear laminated double pane glass	putty profile	Mahagony	Painted to mate
W27.3	Perimeter West	Gym 127	Window	3'6"	5'8"	clear laminated double pane glass	putty profile	Mahagony	Painted to mat existing
W27.4	Perimeter North	Gym 127	Window	3'6"	5'8"	clear laminated double pane glass	putty profile	Mahagony	Painted to mat existing
W27.5	Perimeter North	Sitting Room 126	Window	3'6"	5'8"	clear laminated double pane glass	putty profile	Mahagony	Painted to mat existing
W27.6	Perimeter North	Sitting Room 126	Window	3'6"	5'8"	clear laminated double pane glass	putty profile	Mahagony	Painted to mat existing
W28.1	Perimeter North	Bath 127A	Window	2'2"	4′4″	clear laminated double pane glass	putty profile	Mahagony	Painted to mat existing
W28.2	Perimeter East	Bath 126A	Window	2′2″	4′4″	clear laminated double pane glass	putty profile	Mahagony	Painted to mat existing
W29.1	Courtyard South	Guest Living Room	Window	2′4″	4'4"	clear laminated double pane glass	putty profile	Mahagony	Painted to mate existing
W29.2	Courtyard South	Guest Bath 129A	Window	2'4"	4'4"	clear laminated double pane glass	putty profile	Mahagony	Painted to mate existing
W30.1	Perimeter North	Guest Bedroom 130	Window	3'2"	4′8″	clear laminated double pane glass	putty profile	Mahagony	Painted to mate existing
W30.2	Perimeter North	Guest Bedroom 130	Window	3'2"	4'8"	clear laminated double pane glass	putty profile	Mahagony	Painted to mat existing
W31.1	Perimeter North	Guest Living Room 129	Window	4′8″	5'0"	clear laminated double pane glass	putty profile	Mahagony	Painted to mate
W31.2	Perimeter North	Guest Living Room 129	Window	4′8″	5'0"	clear laminated double pane glass	putty profile	Mahagony	Painted to mat existing
W32	Courtyard West	Loggia 123	Window	6'9"	4'5"	Stained Glass	N/A	Mahagony	Painted to mat existing
D105	N. Perimeter	Staff Hall 115	Single Door	3'2"	8'11"				

Unit No Façade	Design No.	Their Observe	Dime	nsions		Olasies	
Unit No.	Location	Room Name / No.	Unit Type	W	Н	Material	Glazing
D100	S. Perimeter	Entry 101	Door	5'4"	9'0"	Painted Black Metal	clear laminated doubl
D102	S. Courtyard	Hall 105	Door	3'0	10-1/2"	Bronze	clear laminated doub pane glass
D103	S. Courtyard	Hall 105	Door	3′0	10-1/2"	Bronze	clear laminated doubl
D104	S. Courtyard	Hall 105	Door	3′0	10-1/2"	Bronze	clear laminated doubl
D107	E. Perimeter	Billiard's Room	Door	3'2"	7'0"	Painted Black Metal	clear laminated doub pane glass
D112	W. Courtyard	Loggia 123	Door	4'6"	8′10″	Bronze	clear laminated doub
D113	W. Courtyard	Loggia 123	Door	4'6"	8'10"	Bronze	clear laminated doub pane glass
D117	N. Perimeter	Game Room 124	Door	7'8"	8′10″	Bronze	clear laminated doub pane glass
D118	E. Perimeter	Game Room 124	Door	7'8"	8'10"	Bronze	clear laminated doub pane glass
D119	E. Perimeter	Game Room 124	Door	7'8"	8′10″	Bronze	clear laminated doub pane glass
W32.1	S. Courtyard	Breakfast Room 107	Window	8'9"	9'4"	Bronze	clear laminated doub pane glass
W32.2	S. Courtyard	Breakfast Room 107	Window	8′9″	9'4"	Bronze	clear laminated doub
W32.3	S. Courtyard	Breakfast Room 107	Window	8′9″	9'4"	Bronze	clear laminated doub pane glass
D200	E. Perimeter	Primary Bedroom 202	Door	4'0"	8'6"	Bronze	clear laminated doub pane glass
D201	N. Perimeter	Primary Bath 204	Door	2′10″	74"	Bronze	clear laminated doub pane glass

Issued For Second Submittal
April 29th, 2024
Issued For First Submittal
April 11th, 2024




### FERGUSON & SHAMAMIAN ARCHITECTS 270 Lafayette Street, Suite 300 New York, NY 10012 T 212 941 8088 fergusonshamamian.com

PROJECT TITLE

195 Via del Mar, Palm Beach, FL COA-24-0002

Wood, Bronze & Painted Black Metal Unit Schedules

03/19/2024



Unit No.	Façade	Room Name / No.	Unit Type	Dime	ensions	Material / Species	Glazing
Ome No.	Location	Room Name / No.	ome type	W	Н	Material / Species	Giazing
W24.1	E. Perimeter	Her Dressing 205	Window	3′ 3″	4' 1-3/4"	Wood / Mahogany	clear laminated double
W24.2	E. Perimeter	Her Dressing 205	Window	3′ 3″	4' 1-3/4"	Wood / Mahogany	clear laminated doubl pane glass
W24.3	E. Perimeter	Her Dressing 205	Window	3′ 3″	4′ 1-3/4″	Wood / Mahogany	clear laminated doubl pane glass
W24.4	W. Courtyard	Her Dressing 205	Door	3′ 9″	8′ 5-1/2″	Bronze	clear laminated doubl



### FERGUSON & SHAMAMIAN

ARCHITECTS

270 Lafayette Street, Suite 300
New York, NY 10012
T 212 941 8088
fergusonshamamian.com

PROJECT TITLE

195 Via del Mar, Palm Beach, FL COA-24-0002

New Fenestrations at Proposed Addition

SCALE

DATE
03/19/2024
AUTHOR

NZ

A408.0