

July 18, 2024

Town Council Town of Palm Beach 360 South County Road Palm Beach, FL 33480

Re: Right of Way Permit under Master Permit# B-22-95606

1260 N. Lake Way

Dear Town Council,

The Right of Way and M.O.T. under consideration before you today was submitted by Built-X as subcontractor under the Sabatello Construction of Florida Master Permit for the new home under construction at 1260 N. Lake Way. This work is required because it is a deep excavation in the center of N. Lake Way, needed to replace the sewer lateral and connect the existing sanitary sewer main located in the center of the road. This work will take 4 days to complete.

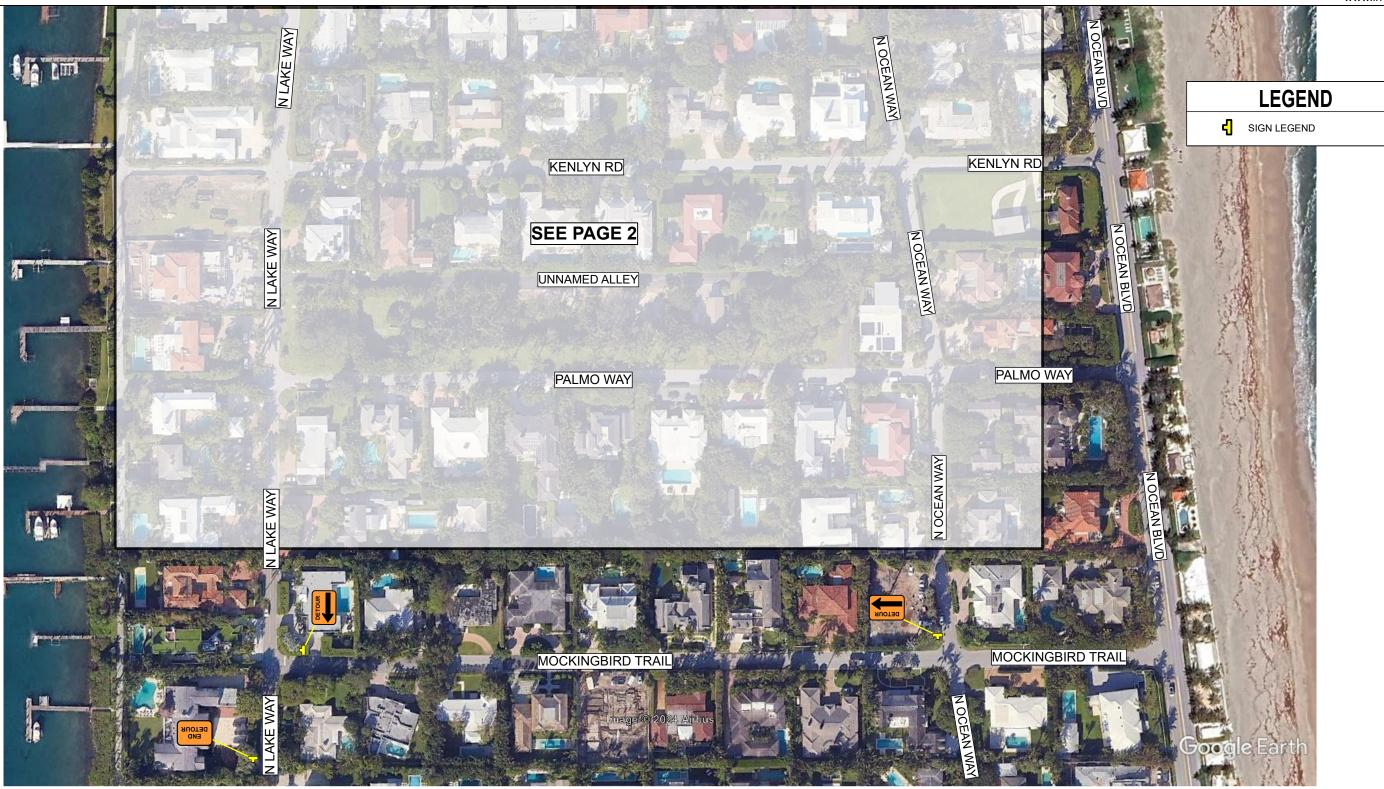
We would like to start and finish week of August 19th. We understand the concerns of the Town related to the road closure and will make every effort to complete the work as expeditiously as possible.

Regards,

Paul Sabatello Vice President

SABATELLO CONSTRUCTION OF FLORIDA, INC.

PTS/tc



MOT SHALL COMPLY WITH THE FDOT DESIGN STANDARDS INDEX 102-600 SERIES & THE MUTCD





Certificate: 622164

Issued: 04/02/2024 Expires: 03/25/2028

Instructor:WB

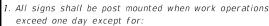
American Traffic Safety Services Association (ATSSA) 15 Riverside Parkway Ste.100 Fredericksburg, VA 22406 Verify this Certificate at www.friotadrhin.com.

Has Completed a FDOT Approved Temporary Traffic

Control: Advanced Course.

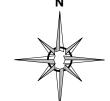
a. Road closure signs mounted in accordance with the vendor drawing for the Type III Barricade shown

- b. Pedestrian and bicycle advanced warning or pedestrian regulatory signs mounted on sign supports in accordance
- d. Bridge mounted signs per Index 700-012.



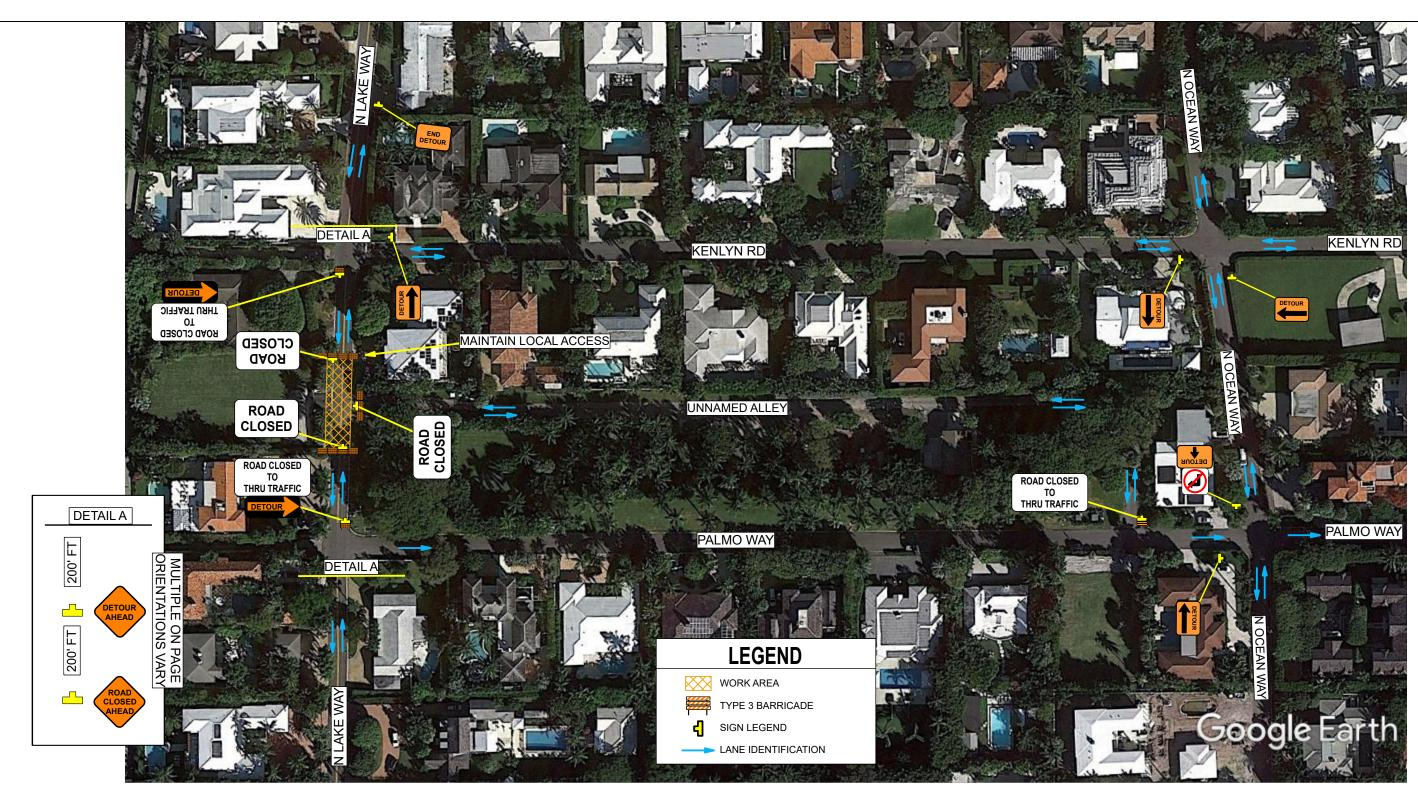
FIELD CONDITIONS MAY VARY

PLAN NOT TO SCALE



Page 1 - 1260 North Lake Way, Palm Beach, FL

with the vendor drawing shown on the APL. c. Median barrier mounted signs per Index 700-013. BUILTX, INC.





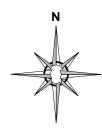


MOT SHALL COMPLY WITH THE FDOT DESIGN STANDARDS INDEX 102-600 SERIES & THE MUTCD FIELD CONDITIONS MAY VARY PLAN NOT TO SCALE

 All signs shall be post mounted when work operations exceed one day except for:

- a. Road closure signs mounted in accordance with the vendor drawing for the Type III Barricade shown
- b. Pedestrian and bicycle advanced warning or pedestrian regulatory signs mounted on sign supports in accordance with the vendor drawing shown on the APL.
- c. Median barrier mounted signs per Index 700-013.
- d. Bridge mounted signs per Index 700-012.

Page 2 - 1260 North Lake Way, Palm Beach, FL



BUILTX, INC.

Page 672 2009 Edition

Notes for Figure 6H-20—Typical Application 20 Detour for a Closed Street

Guidance:

- 1. This plan should be used for streets without posted route numbers.
- 2. On multi-lane streets, Detour signs with an Advance Turn Arrow should be used in advance of a turn. Option:
 - 3. Flashing warning lights and/or flags may be used to call attention to the advance warning signs.
 - 4. Flashing warning lights may be used on Type 3 Barricades.
 - 5. Detour signs may be located on the far side of intersections. A Detour sign with an advance arrow may be used in advance of a turn.
 - 6. A Street Name sign may be mounted with the Detour sign. The Street Name sign may be either white on green or black on orange.

Standard:

7. When used, the Street Name sign shall be placed above the Detour sign.

Support:

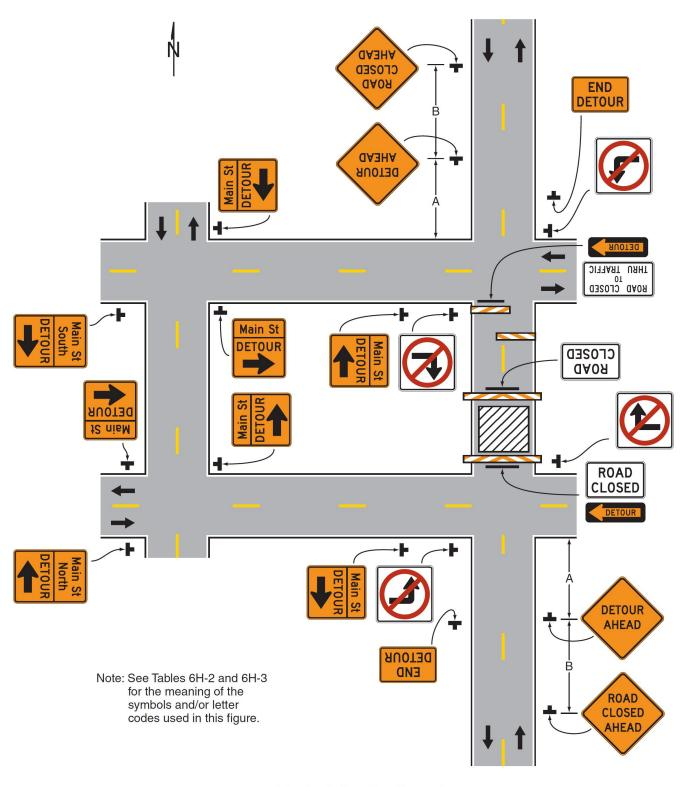
8. See Figure 6H-9 for the information for detouring a numbered highway.

1260 North Lake Way, Palm Beach, FL BUILTX, INC.



2009 Edition Page 673

Figure 6H-20. Detour for a Closed Street (TA-20)



Typical Application 20

December 2009 December 2009 Sect. 6H.01